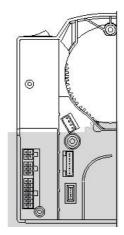
User Guide

Thank you for purchasing our products.

For your use safety, please must read the instruction manual before use.

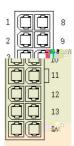


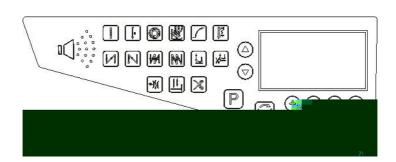












E	
P1 S PF	
E E F H F G G	

×	

	P					
Thread clamp	*))(
				\bigcirc		

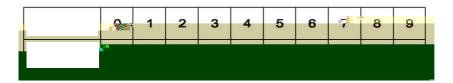
Parameter code	Corresponding content	range	Factory setting	Content instruction and memo

Parameter	Corresponding	Factory	Content instruction and mer
code	content	range setting	Content instruction and mer

L	1		

1	1	1	

Error code	Code Content	The possible problem	The way to solve		



	A	АВ) E	E F	- 6				
5	11	L	М	N	P	Ρ	Q	R	S	T	
2	E	Lw	Π	•	0	ρ	9	e.	S	۲.	
<u></u>	U	v	w	×	Y	z					
5	J	υ	8	11	Ч	Ξ					